

AUTOREVEAL 600

TECHNICAL DATA SHEET

March 2020

AutoReveal 600 is perfect for big product launches, unveiling new vehicles or premiering just about anything you can cover with an unveiling curtain. You can launch everything that can be covered by a 200 m 2 Satinac revealing curtain. This custom-made curtain has a maximum size of 17 x 12 m and will unveil fully in only 20 seconds.



» SPECIFICATIONS

- Reveal large objects up to 3.60 m H x 2.50 m W x 8.80 m L in only 20s.
- Easy cabling & control with included manual controller. DMX control (DMX Basic 300/600 module) or RF remote are optional.
- Quick installation and easy setting of limits.
- Housing consists of three parts for maximum adjustability.
- Have your fabric made to measure. (max 12 m W x 17 m L)

» OUTER DIMENSIONS (MM) 745 616 1506

» ELECTRICAL AND MECHANICAL PROPERTIES

Torque: 18 NmSpeed: 70 rpm

Range: 1-76 revolutionsAxis diameter: 8.6 cm

• Motor Power: 132 W

• Power in: 1 x 230 VAC, 1.9 A

• Power connection: SpeakON 16 A

• Duty cycle: S2 - 4 min



COMPONENTS (MM)

MOTOR



1. Flight Case



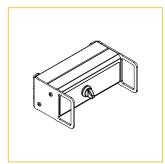


2. Power Cable

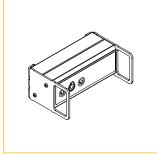


3. Link Cable





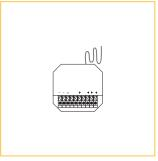
4. Remote Control



5. DMX Control (optional)



6. RF Remote (optional)



7. RF Receiver (optional)



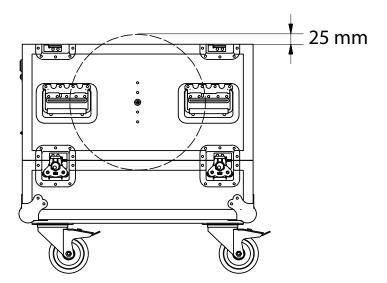


8. AutoReveal Curtain

NAME	ART.NR.	WEIGHT	INFORMATION
1. Flight Case	8160 7400 1057	32 kg/pc	
2. Power Cable	8150 0912 0027	0.40 kg/pc	Length: 2 m
3. Link Cable	8160 0915 0257	3.39 kg/pc	Length: 25 m
4. Remote Control	8160 0950 0017	1.55 kg/pc	
5. DMX Control	8160 0950 0037	1.92 kg/pc	optional
6. RF Remote	8160 7400 1307	0.05 kg/pc	optional • 1 channel • range: 20 m (indoor) to 200 m (open space)
	8160 7400 1317	0.05 kg/pc	optional • 5 channels • range: 20 m (indoor) to 200 m (open space)
	8160 7400 1327	0.05 kg/pc	optional • 10 channels • range: 20 m (indoor) to 200 m (open space)
7. RF Receiver	8160 7400 1337	0.10 kg/pc	optional
8. AutoReveal Curtain	custom-made	110 g/m²	Max 12 m x 17 m • sold separately

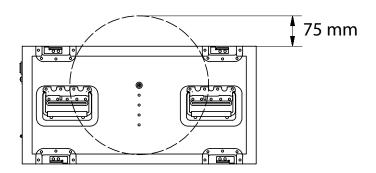


EXTRA INFORMATION



WITHOUT COVER

When using the AutoReveal 600 system without cover, make sure to place the axis in the center position and to provide **sufficient obstruction-free space** for the fabric to be stored in rolled-up fashion. These dimensions are based on the largest usable fabric.



WITHOUT COVER & BOTTOM

When using the AutoReveal 600 system without cover and bottom, make sure to place the axis in the top position and to provide **sufficient obstruction-free space** for the fabric to be stored in rolled-up fashion. These dimensions are based on the largest usable fabric.

Technical Data Sheet • AutoReveal 600

HAVE A GREAT SHOW!

MORE INFO ON WWW.SHOWTEX.COM